

AQA Biology A-level 5.2 - Respiration

Flashcards

This work by PMT Education is licensed under CC BY-NC-ND 4.0







Name the 4 main stages in aerobic respiration and where they occur.







Name the 4 main stages in aerobic respiration and where they occur.

Glycolysis: cytoplasm

Link reaction: mitochondrial matrix

Krebs cycle: mitochondrial matrix

Oxidative phosphorylation via electron transfer chain: membrane of cristae





Outline the stages of glycolysis.







Outline the stages of glycolysis.

- glucose is phosphorylated to glucose phosphate by 2x ATP
- glucose phosphate splits into 2x triose phosphate (TP)
- 2. 2x TP is oxidised to 2x pyruvate

Net gain of 2x reduced NAD & 2x ATP per glucose.

www.pmt.education

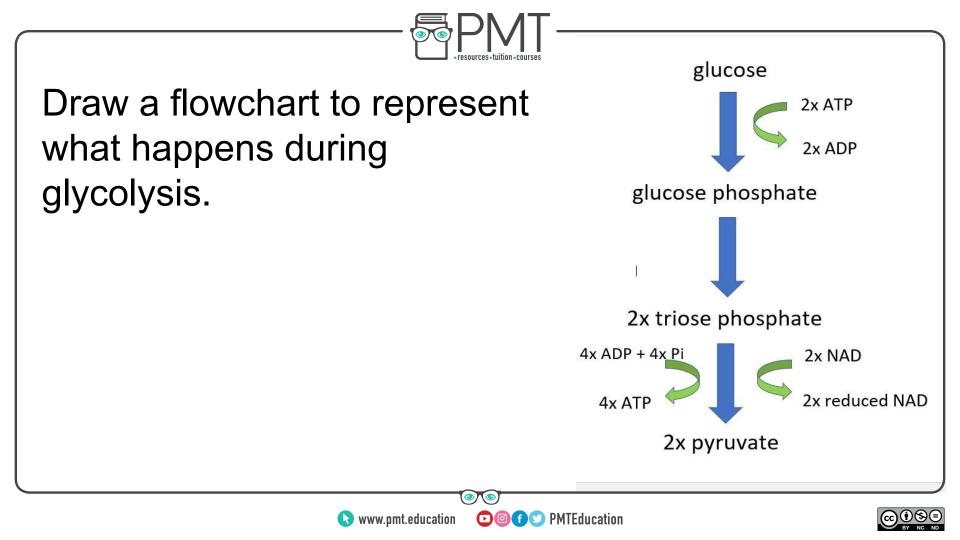




Draw a flowchart to represent what happens during glycolysis.









How does pyruvate from glycolysis enter the mitochondria?







How does pyruvate from glycolysis enter the mitochondria?

via active transport







What happens during the link reaction?







What happens during the link reaction?

1. Oxidation of pyruvate to acetate.

www.pmt.education

Per pyruvate molecule: net gain of $1xCO_2$ (decarboxylation) & 2H atoms (used to reduce 1xNAD).

2. Acetate combines with coenzyme A (CoA) to form **acetylcoenzyme A**.

DOG PMTEducation





Give a summary equation for the link reaction.







Give a summary equation for the link reaction.

pyruvate + NAD + CoA

acetyl CoA + reduced NAD + CO₂







What happens in the Krebs cycle?







What happens in the Krebs cycle?

- series of redox reactions produces:
- ATP by substrate-level phosphorylation.
- Reduced coenzymes.
- CO₂ from decarboxylation.

www.pmt.education

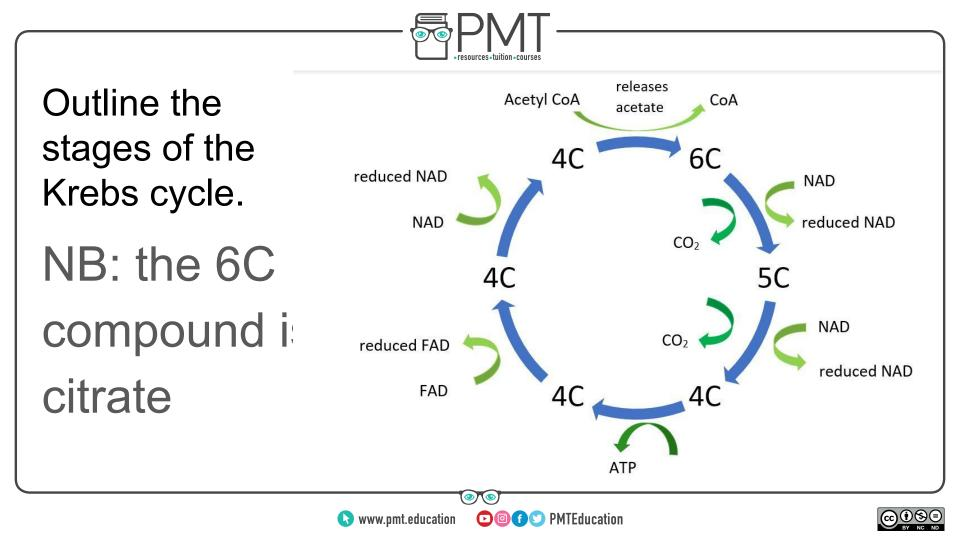




Outline the stages of the Krebs cycle.









What is the electron transfer chain (ETC)?







What is the electron transfer chain (ETC)?

- Series of carrier proteins embedded in membrane of the cristae of mitochondria.
- Produces ATP through oxidative phosphorylation via chemiosmosis
- during aerobic respiration.







What happens in the electron transfer chain (ETC)?







What happens in the electron transfer chain (ETC)? Electrons released from reduced NAD & FAD undergo successive redox reactions.

The energy released is coupled to maintaining proton gradient or released as heat.

Oxygen acts as final electron acceptor.

www.pmt.education





How is a proton concentration gradient established during chemiosmosis in aerobic respiration?







How is a proton concentration gradient established during chemiosmosis in aerobic respiration?

Some energy released from the ETC is coupled to the active transport of H⁺ ions (protons) from the mitochondrial matrix into the intermembrane space.







How does chemiosmosis produce ATP during aerobic respiration?







How does chemiosmosis produce ATP during aerobic respiration?

H⁺ ions (protons) move down their

- concentration gradient from the
- intermembrane space into the mitochondrial
- matrix via the channel protein ATP synthase.

ATP synthase catalyses ADP + Pi \rightarrow ATP.





State the role of oxygen in aerobic respiration.







State the role of oxygen in aerobic respiration.

Final electron acceptor in electron transfer chain.

(produces water as a byproduct)







What is the benefit of an electron transfer chain rather than a single reaction?







What is the benefit of an electron transfer chain rather than a single reaction?

- energy is released gradually
- less energy is released as heat







Name 2 types of molecule that can be used as alternative respiratory substrates.







Name 2 types of molecule that can be used as alternative respiratory substrates.

- (amino acids from) proteins
- (glycerol and fatty acids from) lipids







How can lipids act as an alternative respiratory substrate?







How can lipids act as an alternative respiratory substrate?

lipid \rightarrow glycerol + fatty acids

- 1. Phosphorylation of glycerol \rightarrow TP for glycolysis.
- 2. Fatty acid \rightarrow acetate.
- a) acetate enters link reaction.
- b) H atoms produced for oxidative phosphorylation.







How can amino acids act as an alternative respiratory substrate?







How can amino acids act as an alternative respiratory substrate?

Deamination produces:

- 1. 3C compounds \rightarrow pyruvate for link reaction.
- 2. 4C/ 5C compounds \rightarrow intermediates in Krebs cycle.







Name the stages in respiration that produce ATP by substrate-level phosphorylation.







Name the stages in respiration that produce ATP by substrate-level phosphorylation.

- Glycolysis (anaerobic)
- Krebs cycle (aerobic)







What happens during anaerobic respiration in animals?







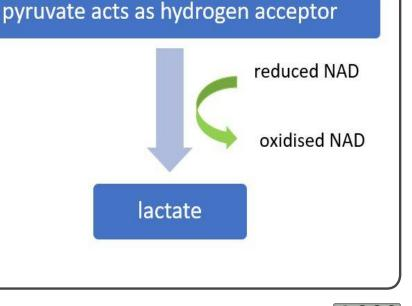
What happens during anaerobic respiration in animals?

www.pmt.education

Only glycolysis continues

reduced NAD + pyruvate

oxidised NAD (for further glycolysis) + lactate





What happens to the lactate produced in anaerobic respiration?







What happens to the lactate produced in anaerobic respiration?

Transported to liver via bloodstream, where it is oxidised to pyruvate.

www.pmt.education

Can enter link reaction in liver cells or be converted to glycogen.





What happens during anaerobic respiration in some microorganisms e.g. yeast and some plant cells?







What happens during anaerobic respiration in some microorganisms e.g. yeast and some plant cells?

Only glycolysis continues.

Pyruvate is decarboxylated to form ethanal.

Ethanal is reduced to ethanol using reduced NAD to produce oxidised NAD for further glycolysis.





Draw a flowchart to show how ethanol is produced during anaerobic respiration.



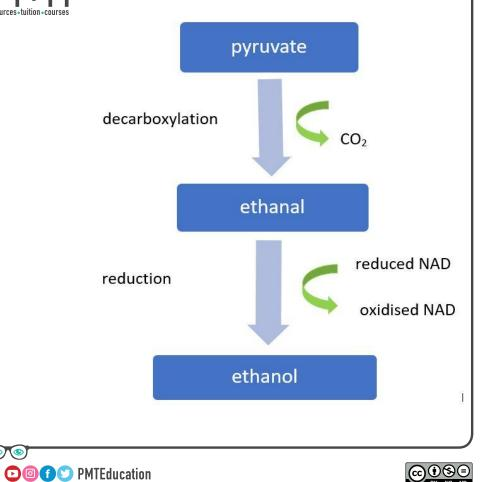




⊘∧⊙

www.pmt.education

Draw a flowchart to show how ethanol is produced during anaerobic respiration.





What is the advantage of producing ethanol/ lactate during anaerobic respiration?







What is the advantage of producing ethanol/ lactate during anaerobic respiration?

Converts reduced NAD back into NAD so glycolysis can continue.







What is the disadvantage of producing ethanol during anaerobic respiration?







What is the disadvantage of producing ethanol during anaerobic respiration?

- Cells die when ethanol concentration is above 12%.
- Ethanol dissolves cell membranes.







What is the disadvantage of producing lactate during anaerobic respiration?







What is the disadvantage of producing lactate during anaerobic respiration?

Acidic, so decreases pH.

Results in muscle fatigue.







Compare aerobic and anaerobic respiration.







Compare aerobic and anaerobic respiration.

- Both involve glycolysis
- Both require NAD
- Both produce ATP





Contrast aerobic and anaerobic respiration.







Contrast aerobic and anaerobic respiration.

www.pmt.education

D

Of States PMTEducation

Aerobic

Anaerobic

- produces ATP by substrate-level phosphorylation AND oxidative phosphorylation
- produces much more ATP
- does not produce ethanol or lactate

- substrate-level phosphorylation only
- produces fewer ATP
- produces ethanol or

lactate





Suggest how a student could investigate the effect of a named variable on the rate of respiration of a single-celled organism.







Suggest how a student could investigate the effect of a named variable on the rate of respiration of a single-celled organism.

DOfSPMTEducation

- 1. Use respirometer (pressure changes in boiling tube cause a drop of coloured liquid to move).
- 2. Use a dye as the terminal electron acceptor for the ETC.

www.pmt.education





What is the purpose of sodium hydroxide solution in a respirometer set up to measure the rate of aerobic respiration?







What is the purpose of sodium hydroxide solution in a respirometer set up to measure the rate of aerobic respiration?

Absorbs CO_2 so that there is a net decrease in pressure as O_2 is consumed.







How could a student calculate the rate of respiration using a respirometer?







How could a student calculate the rate of respiration using a respirometer?

Volume of O_2 produced or CO_2 consumed/ time x mass of sample

Volume = distance moved by coloured drop x (0.5 x capillary tube diameter)² x π



